

Coaxial 50W 30dB Directional Coupler 1GHz-4GHz



Product Description

RFDC1G4G30 is a coaxial directional coupler with a frequency range of 1 to 4GHz.

The power of this directional coupler is 50W. The insertion loss is 0.3dB with a typical directivity of 20dB.

The working temperature of this product is between - 40°C and + 85°C.

Features

- High power handling up to 50W
- Wide band operation
- High directivity within operational band
- Low Insertion Loss

Typical Applications

- · Wireless Infrastructure
- Military and Aerospace Applications
- Test Instrumentation
- Radar Systems
- 5G Wireless Communications
- Microwave Radio Systems
- TR Modules
- · Research and Development
- · Cellular Base Stations

Electrical Specifications, TA = +25°C

Paramete	Parameter		Тур	Max	Min	Тур	Max	Units
Frequency Range		1		2	2		4	GHz
Nominal Coup	Nominal Coupling		30	31	29	30	31	dB
Frequency Sen	Frequency Sensitivity		±0.7			±0.7		dB
Directivity	Directivity		21		20	20		dB
	Insertion Loss (Excl Coupling)			0.3			0.4	dB
Insertion Loss	Insertion Loss (True)		0.2	0.3		0.3	0.4	dB
VSWR Prim	VSWR Primary		1.15	1.2		1.18	1.2	: 1
VSWR Secon	VSWR Secondary		1.15	1.2		1.18	1.2	: 1
Power Rating	Average			5	0			W
Fower Rating	Peak	1 (1% Duty Cycle, 1 us Pulse Width)					KW	
Weight	Weight		0.099 Max.					
Impedanc	Impedance		50					
Input / Output Co	Input / Output Connectors		SMA-Female					
Package —		Epoxy Sealed (Standard)						
		Hermetically Sealed (Optional)						

RF-LAMBDA USA LLC: www.rflambda.com

Sales: sales@rflambda.com Technical: support@rflambda.com



Environmental Specifications and Test Standards

Parameter	Description		
Operational Temperature	-40°C to +85°C (Case Temperature)		
Storage Temperature	-50°C to +105°C		
Thermal Shock	-40°C → +85°C (5 Cycles / 10 hours)		
*Random Vibration	MIL-STD-202G Table 214-I, Test Condition Letter C 1.5 Hours Per Axis		
Shock	 Weight >20g, 50g half sine wave for 11ms, Speed variation 3.44m/s Weight <=20g, 100g Half sine wave for 6ms, Speed variation 3.75m/s Total 18 times (6 directions, 3 repetitions per direction). 		
Altitude	Standard: 30,000 Ft (Epoxy Sealed Controlled Environment) Optional: Hermetically Sealed (60,000 ft. 1.0 PSI min)		
Hermetically Sealed (Optional)	MIL-STD-883 (For Hermetically Sealed Units)		

^{*}For vibration testing details please see additional information section.

RF-LAMBDA USA LLC: www.rflambda.com

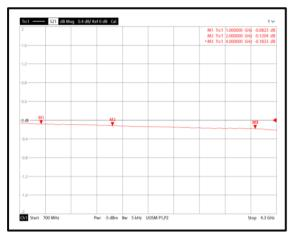
Rev 2. 07-16-2024 | Subject to change without notice

Sales: sales@rflambda.com Technical: support@rflambda.com

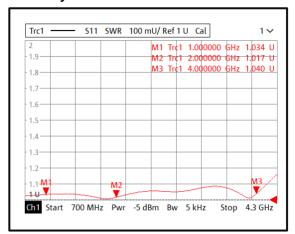


Typical Performance Plots

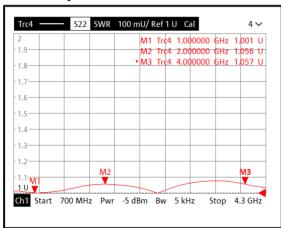
Insertion Loss



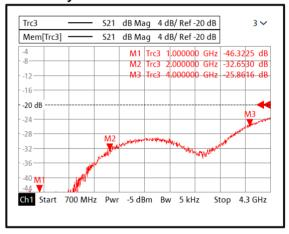
Primary VSWR



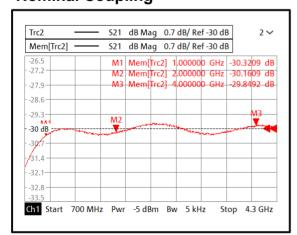
Secondary VSWR



Directivity

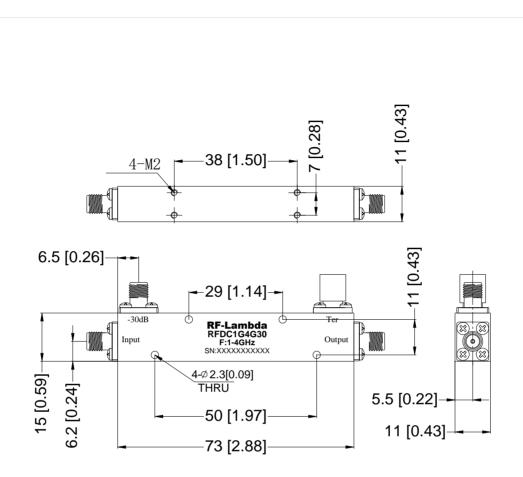


Nominal Coupling



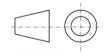


Outline Drawing



Notes:

- 1. Package Material: Aluminum
- 2. Finish: Blue Paint
- 3. All dimensions are in millimeters [inches].
- 4. Outline Tolerances ±0.5 [0.02], Mounting Hole Tolerances ±0.2 [0.008] unless otherwise specified.
- 5. Standard torque wrench must be used to secure RF connectors.



Additional Information

Documentation	Webpage				
Connector Torque Specifications	https://www.rflambda.com/pdf/Torque_Specifications.pdf				
Random Vibration Test Standard	https://www.rflambda.com/pdf/rflambda_random_vibration_MIL-STD-202G.pdf				

RF-LAMBDA USA LLC: www.rflambda.com



Ordering Information

Part Number	Modification	Description
RFDC1G4G30	Standard	1GHz-4GHz Directional Coupler

Important Notice

The information contained herein is believed to be reliable. RF-Lambda makes no warranties regarding the information contained herein. RF-Lambda assumes no responsibility or liability whatsoever for any of the information contained herein. RF-Lambda assumes no responsibility or liability whatsoever for the use of the information contained herein. The information contained herein is provided "AS IS, WHERE IS" and with all faults, and the entire risk associated with such information is entirely with the user. All information contained herein is subject to change without notice. Customers should obtain and verify the latest relevant information before placing orders for RF-Lambda products. The information contained herein or any use of such information does not grant, explicitly or implicitly, to any party any patent rights, licenses, or any other intellectual property rights, whether with regard to such information itself or anything described by such information.

RF-Lambda products are not warranted or authorized for use as critical components in medical, life-saving, or life sustaining applications, or other applications where a failure would reasonably be expected to cause severe personal injury or death.

Rev 2. 07-16-2024 | Subject to change without notice