

Absorptive Voltage Control Attenuator 12GHz-18GHz



Product Description

RFVAT1218A30 is an absorptive voltage controlled attenuator with a frequency range of 12 to 18GHz.

The power input rating of this attenuation is 30dBm. The Insertion Loss is 1.6dB with a typical attenuation range of 30dB.

The working temperature of this product is between - 40°C and + 85°C.

Features

- Absorptive Voltage Control Attenuator
- Wide Attenuation Range 30dB
- Insertion Loss 1.6dB Typical
- RF input power 30dBm Typical
- Absorptive Topology
- Singe Control Operation

Typical Applications

- · Wireless Infrastructure
- · Military and Aerospace Applications
- Test Instrumentation
- Radar Systems
- 5G Wireless Communications
- · Microwave Radio Systems
- TR Modules
- · Research and Development
- · Cellular Base Stations

Electrical Specifications (T_A=+25°C)

Parameter	Min	Тур	Max	Units
Frequency Range	12		18	GHz
Attenuation Range		30		dB
Insertion Loss		1.6	2.0	dB
Insertion Loss Temperature Coefficient		0.003		dB/ °C
Input VSWR		1.5	1.8	: 1
Output VSWR		1.5	1.8	: 1
0.1dB Compression Point (P0.1dB)		30		dBm
Input Ip3		43		dBm
Switching Speed			2.5	us
Control Voltage	0	10		V
current		15 Max.		mA
Weight	0.02 Max.		lbs.	
Impedance	50		Ohms	
Input / Output Connectors	SMA-Female (Input) – SMA-Female (Output)			
.	Epoxy Sealed (Standard)			
Package	Hermetically Sealed (Optional)			

RF-LAMBDA USA LLC: www.rflambda.com



Absolute Maximum Ratings

Parameter	Rating
Control Voltage	0 ~ +15V
RF Input Power	+30dBm

Environmental Specifications and Test Standards

Parameter	Description	
Operational Temperature	-40°C to +85°C (Case Temperature)	
Storage Temperature	-50°C to +105°C	
Thermal Shock	-40°C → +85°C (5 Cycles / 10 hours)	
**Random Vibration	MIL-STD-202G Table 214-I, Test Condition Letter C 1.5 Hours Per Axis	
High Temperature Burn In	Temperature +85°C for 72 Hours	
Shock	Weight >20g, 50g half sine wave for 11ms, Speed variation 3.44m/s Weight <=20g, 100g Half sine wave for 6ms, Speed variation 3.75m/s Total 18 times (6 directions, 3 repetitions per direction).	
Altitude	Standard: 30,000 Ft (Epoxy Sealed Controlled Environment) Optional: Hermetically Sealed (60,000 ft. 1.0 PSI min)	
Hermetically Sealed (Optional)	MIL-STD-883 (For Hermetically Sealed Units)	

^{**}For vibration testing details please see additional information section.

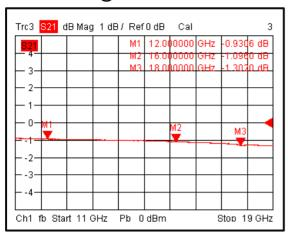
RF-LAMBDA USA LLC: www.rflambda.com

Rev 2. 10-27-2021 | Subject to change without notice

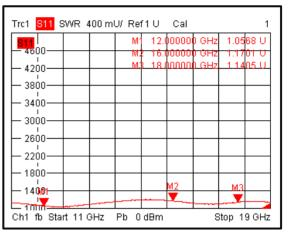


Typical Performance Plots

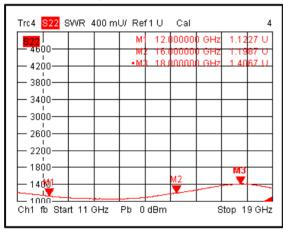
Insertion Loss @+25°C



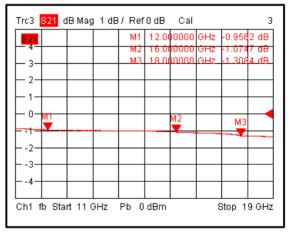
Input VSWR @+25°C



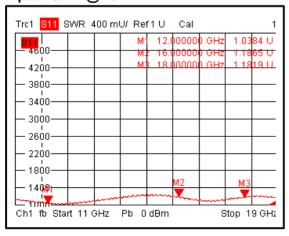
Output VSWR @+25°C



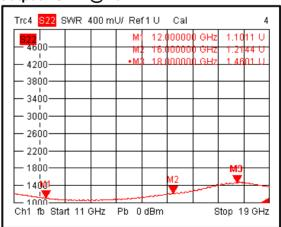
Insertion Loss @-40°C



Input VSWR @-40°C



Output VSWR @-40°C

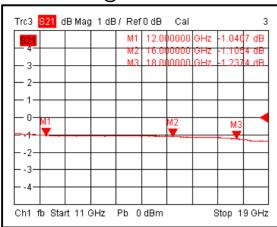


RF-LAMBDA USA LLC: www.rflambda.com

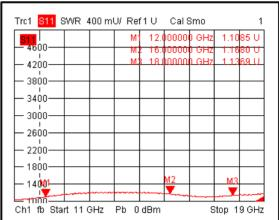


Typical Performance Plots

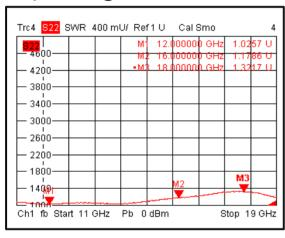
Insertion Loss @+85°C



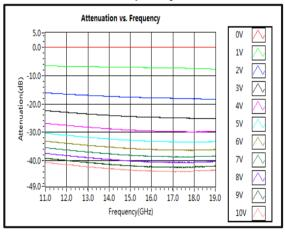
Input VSWR @+85°C



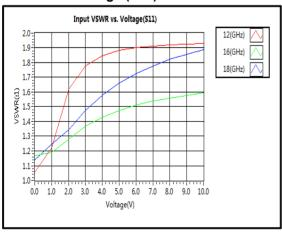
Output VSWR @+85°C



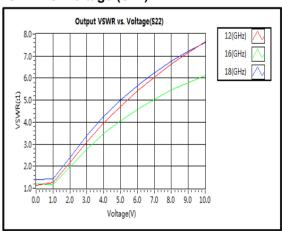
Attenuation vs. Frequency



VSWR vs. Voltage (S11)



VSWR vs. Voltage (S22)

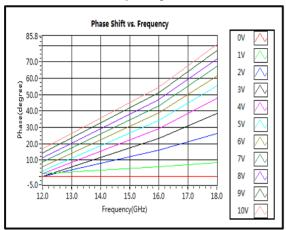


RF-LAMBDA USA LLC: www.rflambda.com

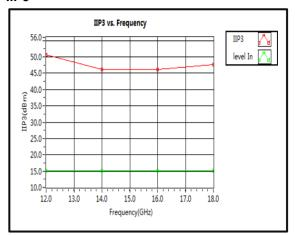


Typical Performance Plots

Phase Shift vs. Frequency



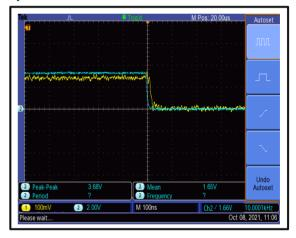
IIP3



Speed

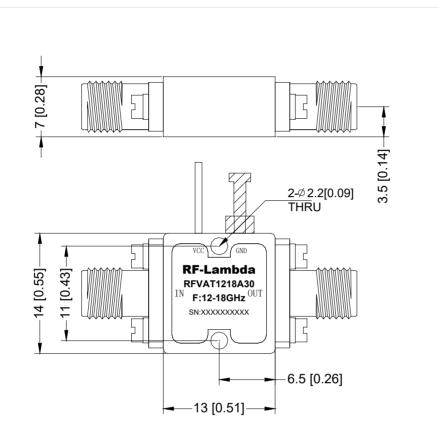


Speed





Outline Drawing



Notes:

- 1. Package Material: Aluminum
- 2. Plating: Gold
- 3. All dimensions are in millimeters [inches].
- 4. Housing Tolerances \pm 0.1 [0.004] unless otherwise specified.
- 5. Standard torque wrench must be used to secure RF connectors.



Additional Information

Documentation	Webpage	
ESD Policy	https://rflambda.com/pdf/rflambda_esd_control.pdf	
Connector Torque Specifications	https://www.rflambda.com/pdf/Torque_Specifications.pdf	
Random Vibration Test Standard	https://www.rflambda.com/pdf/rflambda_random_vibration_MIL-STD-202G.pdf	

RF-LAMBDA USA LLC: www.rflambda.com



Ordering Information

Part Number	Modification	Description
RFVAT1218A30	Standard	12-18GHz Voltage Control Attenuator

Important Notice

The information contained herein is believed to be reliable. RF-Lambda makes no warranties regarding the information contained herein. RF-Lambda assumes no responsibility or liability whatsoever for any of the information contained herein. RF-Lambda assumes no responsibility or liability whatsoever for the use of the information contained herein. The information contained herein is provided "AS IS, WHERE IS" and with all faults, and the entire risk associated with such information is entirely with the user. All information contained herein is subject to change without notice. Customers should obtain and verify the latest relevant information before placing orders for RF-Lambda products. The information contained herein or any use of such information does not grant, explicitly or implicitly, to any party any patent rights, licenses, or any other intellectual property rights, whether with regard to such information itself or anything described by such information.

RF-Lambda products are not warranted or authorized for use as critical components in medical, life-saving, or life sustaining applications, or other applications where a failure would reasonably be expected to cause severe personal injury or death.

RF-LAMBDA USA LLC: www.rflambda.com

Rev 2. 10-27-2021 | Subject to change without notice